





WE MAKE MILLWORK EASY.

2022 PHOENIX PRODUCT GUIDE











# CONTENTS

COMPANY STORY	2
LINEAL MOULDING	6
CEILING	8
DOOR & WINDOW	9
WALL	14
FLOOR	15
GENERAL PURPOSE	19
DOOR SHOP COMPONENTS	2
EXTERIOR MOULDING	25
WOODGRAIN COLLECTIONS	26
FINISHED ELEGANCE®	38
DECRAMOLD® & BLOCKSHOP®	42
DOWELS & PREFINISHED ASH	46

2 | TABLE OF CONTENTS

# MILLWORK EASY.









It all began in 1954 when a long-haul truck driver in Utah named Merrill "Bud" Dame accepted sawmill equipment from a customer who owed him a significant amount of money. With no experience in the wood industry and only a high school education, Bud's entrepreneurial spirit, resourcefulness, and drive led him to begin producing lumber and mouldings, planting the seeds of what would become Woodgrain: one of the largest millwork operations in the world, with locations all around the United States and Chile.

Today, Woodgrain proudly continues Bud's legacy by remaining family-owned and operated, while making the highest quality wood building products with an unwavering focus on our customers. Woodgrain continues to grow and leverage its strength of being vertically integrated. Woodgrain consists of five divisions, allowing us to find the most efficient path through the supply chain to meet our Part No.ners' unique needs. Our goal is to Make Millwork Easy!

# OUR VALUES


INTEGRITY. We hold ourselves to a high moral standard with virtue at our core. This standard continues to be the key driver of our success.

SERVANT LEADERSHIP. We aim to do what's best for our company and the greater good. We are environmental stewards, using and reusing raw materials throughout our product offering.

**RESPECT FOR PEOPLE.** After 60 years in business, we're proud to be family-owned. We see our employees and customers as Part No. of our family, and believe they should be treated with the same care and attention.

CONTINUOUS IMPROVEMENT. As our company grows, we continuously seek new ways to improve ourselves while delivering quality products. We provide the best selection at the lowest total cost of ownership.

**EXCEEDING CUSTOMER EXPECTATIONS.** The products we offer and people we serve are diverse, but our commitment to our customers is the same. From homeowners to pet owners to builders, we offer practical solutions that beautify homes. We aim to provide the best experience to every customer, every time.











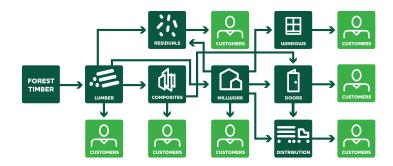








# THE WOODGRAIN DIFFERENCE



It all begins with our vertical integration. What does that mean? It means we own the supply chain, from the forest to your location. We manage the procurement of forest timber and from the processing of lumber to the facilities we use to manufacture final products, we own each step in the process, which ensures complete oversight of the quality of the wood we process. And because we own our trucks and distribution network, we provide our Part No.ners with just in time inventory, on time and complete.

It also means that sustainability is at the forefront of everything we do. Our raw material comes from sustainably managed forests. More than 99% of our wood fiber is used in some form—from composites to pellets, our manufacturing process residuals don't go to waste.

At Woodgrain, we are committed to delivering the best value to our customers through constant growth of our people, products, and processes.









# WOODGRAIN LOCATIONS

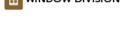




## LOCATIONS:

- THEADQUARTER OFFICE
- LUMBER DIVISION MILLWORK DIVISION
- DOOR DIVISION **WINDOW DIVISION**

**DISTRIBUTION DIVISION** 



## JACKSON, MS

3974 I-55 South Frontage Road Jackson, MS 39212 p: 800.756.0199

• HOFFMAN, NC 2772 US Highway 1

Marston, NC 28363 p: 800.756.0299

• TITUSVILLE. FL 1450 Shepard Drive Titusville, FL 32780

p: 800.756.0399

• HOUSTON, TX 4343 Kennedy Commerce Drive Houston, TX 77032 p: 800.756.0499

• PHOENIX, AZ 229 South 49th Avenue Phoenix, AZ 85043 p: 800.756.0799

• ATLANTA, GA

1301 Progress Center Avenue Lawrenceville, GA 30043 p: 866.915.8938

• BALTIMORE, MD 2020 Washington Boulevard Baltimore, MD 21230

p: 866.915.8938

# LINEAL MOULDING

Moulding completes the look of any space by adding depth, texture and contrast. Not only is moulding aesthetically pleasing, it can also add value to your home and provides an extra layer of protection for your walls.

Woodgrain Distribution offers a wide selection of quality moulding – from ceiling to floor – in a variety of species, profiles, sizes, and applications. Whether you're looking for simple base moulding, beautiful crown moulding or combine pieces to create a unique look, we have what you seek.

Our attention to quality and detail can be seen in the end product. To achieve a seamless look, our moulding is cut to match our drawings exactly. This ensures that any two pieces of moulding from the same profile line up every time.







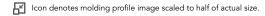




## MOULDING SIZE CHART\*

Consider the size of your space when purchasing moulding. As you can see based on the chart below, the taller the space, the wider the moulding.

CEILING HEIGHT	CASING	BASE	CROWN
8'	2-1/4"	3-1/4"	3-5/8"
9'	2-1/4" – 3-1/4"	4-1/4" – 5-1/4"	4-1/4" – 5-1/4"
10'	2-1/4" – 3-1/4"	4-1/4" – 5-1/4"	4-1/4" – 5-1/4"
11'	3-1/4" – 3-1/2"	5-1/4" – 7-1/4"	4-5/8" – 6"
12' or more	3-1/4" – 3-1/2"	7-1/4"	7"






## **/// CASING**



1002 12MM X 3-9/16" X 16' Part No. 10001017 Primed MDF





RB03 25MM X 3-1/2" X 16' Part No. 10001062 Primed MDF



**BASE PAIRING:** 

366W


5/8" X 3-1/4" X RL Part No. 10000894

5/8" X 3-1/4" X 17' Part No. 10000397

Raw Fingerjoint Pine 15MM X 3-1/4" X 17'

Part No. 10002932 **Primed MDF** 

/// CROWN



260 3/4" X 6" X 16' Part No. 10001420 **Primed MDF** 



45 15MM X 5-1/4" X 16' Part No. 10000964 **Primed MDF** 



1868 15MM X 5" X 16' Part No. 10001027 **Primed MDF** 



3108 15MM X 4-1/8" X 16' Part No. 10001034

**Primed MDF** 



49 15MM X 3-5/8" X 16' Part No. 10000970 **Primed MDF** 11/16" X 3-5/8" X 12'

Part No. 10000956 Trimfinity

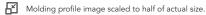


Part No. 10000968

**Primed MDF** 

12MM X 4-1/4" X 16'

48



**BASE PAIRING:** 

**BASE PAIRING:** 

C200

B414

## **/// CASING**



**BASE PAIRING:** 

366FW

C366 5/8" X 2-1/4" X RL

Part No. 10000892 Part No. 10001338

5/8" X 2-1/4" X 17'

Part No. 10001429 **Raw Fingerjoint Pine** 

15MM X 2-1/4" X 17'

Part No. 10002935 **Primed MDF** 

5/8" X 2-1/4" X 14'

Part No. 10000614 **Primed Fingerjoint Pine** 

5/8" X 2-1/4" X 102"

Part No. 10073984 **Raw Fingerjoint Pine** 

15MM X 2-1/4" X 102"


Part No. 10003384 **Primed MDF** 

5/8" X 2-1/4" X 7'

Part No. 10000396 **Raw Fingerjoint Pine** 

15MM X 2-1/4" X 7'

Part No. 10001038 **Primed MDF** 



388 17MM X 3-1/4" X 14'

Part No. 10000993 **Primed MDF** 



17MM X 2-7/8" X 17'

**BASE PAIRING:** 

BASE PAIRING:

414U

412U

315

Part No. 10003219 **Primed MDF** 

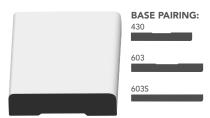


**BASE PAIRING:** 

603 603S

433 15MM X 3-1/4" X 17'

Part No. 10003601 **Primed MDF** 



473

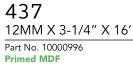
9/16" X 2-1/4" X RL

Part No. 10000797

15MM X 2-1/4" X 17'

Part No. 10003623 **Primed MDF** 















### /// CASING



326

356

Part No. 10000778

Part No. 10000297

Part No. 10000329

Part No. 10000525

Part No. 10000959

Part No. 10000985

Part No. 10000779

Trimfinity

Pine

MAKING MILLWORK EASY. /// PHOENIX, AZ

**Primed Fingerjoint Pine** 

**Raw Fingerjoint Pine** 

11/16" X 2-1/4" X RL

11/16" X 2-1/4" X 17'

11/16" X 2-1/4" X 14'

15MM X 2-1/4" X 14'

11/16" X 2-1/4" X 7'

5/8" X 2-1/4" X RL

Part No. 10000891

5/8" X 2-1/4" X 14'

Part No. 10000613 **Primed Fingerjoint Pine** 

15MM X 2-1/4" X 14'

Part No. 10001035 **Primed MDF** 



307

**BASE PAIRING:** 

444Y

5/8" X 2-1/4" X 14' Part No. 10000517 **Primed Fingerjoint Prime** 



**BASE PAIRING:** 723



C314 15MM X 2-1/4" X 14'

Part No. 10000981 **Primed MDF** 

C100

Part No. 10000917

Part No. 10000641

**Primed Fingerjoint Pine** 

11/16 X 2-1/4" X RL

11/16 X 2-1/4" X 14'



376 11/16" X 2-1/4" X RL

Part No. 10000784

15MM X 2-1/4" X 14' Part No. 10000992



346 5/8" X 2-1/4" X 17"

Part No. 10044868 **Raw Fingerjoint Pine** 



303 5/8" X 2" X 14'

Part No. 10000611 **Primed Fingerjoint Pine** 

Part No. 10000610 **Primed Fingerjoint Pine** 



301 5/8" X 1-5/8" X 14'

10 | LINEAL MOULDING /// DOORS & WINDOWS // CASING



### **/// STOP**



1137 1/2" X 2" X 99"

Part No. 10026969 **Primed Fingerjoint Pine** 

1/2" X 2" X 7"

Part No. 10026968 **Primed Fingerjoint Pine** 



876

7/16" X 1-3/8" X RL

Part No. 10000819

7/16" X 1-3/8" X 96-7/8" 2MIT

Part No. 10050722 **Primed Fingerjoint Pine** Part No. 10057976 Laminated Veneer Lumber

7/16" X 1-3/8" X 80-7/8" 2MIT

Part No. 10050724 **Primed Fingerjoint Pine** Part No. 10057977 **Laminated Veneer Lumber** 



887 3/8" X 1-1/4" X RL

Part No. 10000910 Part No. 10000302

3/8" X 1-1/4" X 99"

Part No. 10003235 **Primed Fingerjoint Pine** 

3/8" X 1-1/4" X 7'

Part No. 10001617 **Primed Fingerjoint Pine** 



887E

3/8" X 1-1/4" X 8' 2MIT

Part No. 10005724 **Primed Fingerjoint Pine** Part No. 10042303 Laminated Veneer Lumber

3/8" X 1-1/4" X 80" 2MIT

Part No. 10005726 **Primed Fingerjoint Pine** Part No. 10042304 Laminated Veneer Lumber



888E 3/8" X 1-1/8" X 80-7/8" 2MIT

Part No. 10003565 **Primed Fingerjoint Pine** Part No. 10042302 **Laminated Veneer Lumber** 



899

11/16" X 1" X RL

Part No. 10000897

11/16" X 1" X 7'

Part No. 10001087 **Raw Fingerjoint Pine** 



### **/// BRICK MOULD**



180 1-3/16" X 2" X RL

Part No. 10000722

1-3/16" X 2" X 17'

Part No. 10000506 **Primed Fingerjoint Pine** Part No. 10001760

1-3/16" X 2" X 7' 6/0 Set

Part No. 10001345 PVC

1-1/4" X 2" X 7' Set

Part No. 10049991 **Primed Fingerjoint Pine** 



179 1-1/4" X 2" X RL

Part No. 10000890



172 11/16" X 1-5/8" X 16'

Part No. 10000608 **Primed Fingerjoint Pine** 

## **/// WINDOW STOOL**



1023 11/16" X 7-1/4" X 16'

Part No. 10000365 **Raw Fingerjoint Pine** 



1021 18MM X 5-1/4" X 16'

Part No. 10001019 **Primed MDF** 

## **/// CHAIR RAIL OR PANEL MOULDING**



390 15MM X 2-5/8" X 16' Part No. 10000994 Primed MDF

## **/// CORNER**




204 1-5/16" X 1-5/16" X RL Part No. 10000726



## /// CAP



292 9/16" X 1-1/8" X RL Part No. 10000766



206 11/16" X 11/16" X RL Part No. 10000730



CASING PAIRING:

740 5/8" X 7-1/4" X 16' Part No. 10001422 **Primed MDF** 



382 15MM X 7-1/4" X 16' Part No. 10003813 Primed MDF



1867 15MM X 7-1/4" X 16' Part No. 10001026 Primed MDF



1866 15MM X 5-1/4" X 16' Part No. 10001024 Primed MDF



412 15MM X 4-1/2" X 16' Part No. 10001044 **Primed MDF** 



B414 15MM X 4-1/4" X 16' Part No. 10001040 **Primed MDF** 



B314 14MM X 3-1/4" X 16' Part No. 10001042 **Primed MDF** 



6688 15MM X 6-1/4" X 16' Part No. 10001047 **Primed MDF** 



414U 15MM X 5-1/4" X 16' Part No. 10003812 **Primed MDF** 




15MM X 4-1/4" X 16' Part No. 10002985 **Primed MDF** 




**CASING PAIRING:** 

566 14MM X 5-1/4" X 16' Part No. 10027229 **Primed MDF** 



330 14MM X 5" X 16' Part No. 10001972 **Primed MDF** 



9/16" X 5-1/4" X 16' Part No. 10000553 **Primed Fingerjoint Pine** 12MM X 5-1/4" X 16'

Part No. 10001001 **Primed MDF** 



620 9/16" X 4-1/4" X 16' Part No. 10000348 **Raw Fingerjoint Pine** 

12MM X 4-1/4" X 16' Part No. 10001004 **Primed MDF** 



633 1/2" X 3-1/4" X RL Part No. 10000909

Part No. 10000300

1/2" X 3-1/4" X 16' Part No. 10000633 **Primed Fingerjoint Pine** 




366EW 14MM X 4-1/4" X 16' Part No. 10027224

**Primed MDF** 



603 15MM X 5" X 16' Part No. 10003599

**Primed MDF** 



603S 12MM X 5" X 16' Part No. 10011253

**Primed MDF** 



430 12MM X 4-1/4" X 16'

Part No. 10003600 **Primed MDF** 



623 9/16" X 3-1/4" X 17' Part No. 10011123

**Raw Fingerjoint Pine** 

Primed MDF

12MM X 3-1/4" X 16' Part No. 10001005

9/16" X 3-1/4" X 12' Part No. 10000960 **Trimfinity** 

MAKING MILLWORK EASY. /// PHOENIX, AZ



635 1/2" X 2-1/4" X 16' Part No. 10000617

**Primed Fingerjoint Pine** 



632 12MM X 2-1/4" X 16' Part No. 10003824

**Primed MDF** 



C200 1/2" X 3-1/4" X RL

Part No. 10000918

1/2" X 3-1/4" X 16'

Part No. 10000642 **Primed Fingerjoint Pine** 

### /// BASE





723 1/2" X 3-1/4" X RL Part No. 10000895

1/2" X 3-1/4" X 16'

Part No. 10000620 **Primed Fingerjoint Pine** 

CASING PAIRING:



444Y 15MM X 3-5/32" X 17' Part No. 10003783 **Primed MDF** 

## **/// BASE CAP**



163 11/16" X 1-3/8" X 16' Part No. 10000498



726 1/2" X 2-1/4" X RL

Part No. 10000896

1/2" X 2-1/4" X 16'

Part No. 10000621 **Primed Fingerjoint Pine** 

12MM X 2-1/4" X 16'

Part No. 10001041 **Primed MDF** 



668 1/2" X 2-1/4" X RL Part No. 10000807

1/2" X 2-1/4" X 16' Part No. 10000566 **Primed Fingerjoint Pine** 

### **/// BASE SHOE**



126 1/2" X 3/4" X RL Part No. 10000704




127 7/16" X 3/4" X RL Part No. 10000292

7/16" X 3/4" X 12' Part No. 10000958 **Trimfinity** 



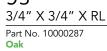
704 7/16" X 1-5/8" X 16' Part No. 10000618 **Primed Fingerjoint Pine** 





### **/// COVE MOULD**





100 11/16" X 11/16" X RL Part No. 10000688

11/16" X 11/16" X 16' Part No. 10000486 **Primed Fingerjoint Pine** 

## **/// CORNER**



204 1-5/16" X 1-5/16" X 16'

Part No. 10001583

206 1" X 1" X RL Part No. 10000296

## **/// SCREEN**



142 1/4" X 3/4" X RL

Part No. 10000711 Part No. 10000293

1/4" X 3/4" X 16' Part No. 10000497

## **Primed Fingerjoint Pine**





239 3/4" X 3/4" X RL

Part No. 10000744



## **/// SCREEN STOCK**



249 11/16" X 1-1/2" X 16' Part No. 10000464

## **Raw Fingerjoint Pine**

/// SHIM



SHIM

15" 1 BDL/42 EA 12 BDL/1 BOX

Part No. 10011702

8" 1 BDL/12 EA 60 BDL/1 BOX

Part No. 10011703

8" 1 BDL/12 EA 48 BDL/1 BOX

Part No. 10011700 COMP

**Primed Fingerjoint Pine** 

## /// LATTICE

/// LIP

**/// PARTING STOP** 

/// CLEAT



Part No. 10000756 Pine

267

1/4" X 1-5/16" X 11' Part No. 10001572 **Primed Fingerjoint Pine** 

1/4" X 1-5/16" X RL



3220 1" X 1-13/16" X 16'

Part No. 10000609 **Primed Fingerjoint Pine** 

/// HAND RAIL



254 1/2" X 3/4" X RL Part No. 10000751

/// ROUND

Pine



CLEAT 14MM X 1-1/2" X 16' Part No. 10011473

Raw MDF

14MM X 1-1/2" X 8' Part No. 10003817



/// ASTRAGAL



1213 1-1/4" X 2" X 7' Part No. 10050763

**Raw Fingerjoint Pine** 





180 1-3/16" X 2" X 7' 6/0 Set Part No. 10001345

1-1/4" X 2" X 7' Set Part No. 10049991 **Primed Fingerjoint Pine** 

/// HOOK




HOOK 14MM X 3-1/4" X 16'

Part No. 10011474 Raw MDF


14MM X 3-1/4" X 8' Part No. 10003816 **Raw MDF** 



231 1-1/2" X 1-11/16" X RL Part No. 10000734



B232 1-3/8" X 1-3/8" X RL Part No. 10000915



233 1-5/16" X 1-5/16" X 8' Part No. 10003265

White Vinyl

White Vinyl

1-5/16" X 1-5/16" X 6' Part No. 10003266





C366 5/8" X 2-1/4" X 102"

Part No. 10073984 Raw Fingerjoint Pine

15MM X 2-1/4" X 102" Part No. 10003384 **Primed MDF** 

5/8" X 2-1/4" X 7' Part No. 10000396 **Raw Fingerjoint Pine** 

15MM X 2-1/4" X 7' Part No. 10001038



356 11/16" X 2-1/4" X 7' Part No. 10000779

**/// ROUND** 



2331 1-5/16" X 1-5/16" X RL Part No. 10001399

1-1/4" X 1-1/4" X 16' Part No. 10033372

**Laminated Veneer Lumber** 

Pine



**/// QUARTER ROUND** 

105 3/4" X 3/4" X 12' Part No. 10000957 Trimfinity



106 11/16" X 11/16" X RL Part No. 10000694

Part No. 10000290

11/16" X 11/16" X 16' Part No. 10000487 **Primed Fingerjoint Pine** 



108 1/2" X 1/2" X RL Part No. 10000698











### /// STOP

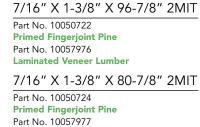


1137 1/2" X 2" X 99"

Part No. 10026969 **Primed Fingerjoint Pine** 

1/2" X 2" X 7'

Part No. 10026968 **Primed Fingerjoint Pine** 



**Laminated Veneer Lumber** 

876



887 3/8" X 1-1/4" X 99"

Part No. 10003235 **Primed Fingerjoint Pine** 

3/8" X 1-1/4" X 7' Part No. 10001617 **Primed Fingerjoint Pine** 



887E 3/8" X 1-1/4" X 8' 2MIT

Part No. 10005724 **Primed Fingerjoint Pine** Part No. 10042303 **Laminated Veneer Lumber** 

3/8" X 1-1/4" X 80" 2MIT

Part No. 10005726 **Primed Fingerjoint Pine** Part No. 10042304 **Laminated Veneer Lumber** 



888E 3/8" X 1-1/8" X 80-7/8" 2MIT

Part No. 10003565 **Primed Fingerjoint Pine** Part No. 10042302 **Laminated Veneer Lumber** 



899 11/16" X 1" X 7'

Part No. 10001087 **Raw Fingerjoint Pine** 

### /// FLAT JAMB



## **FLAT JAMB**

**Laminated Veneer Lumber** 11/16" X 4-5/8" X 81" PET

Part No. 10033317

11/16" X 4-5/8" X 81-11/16"

Part No. 10033319

11/16" X 4-5/8" X 97" PET

Part No. 10033316

11/16" X 4-5/8" X 97-11/16"

Part No. 10033318

11/16" X 5-1/2" X 81-11/16"

Part No. 10033314

11/16" X 5-1/2" X 97" PET

Part No. 10033313

11/16" X 7-1/2" X 81-11/16"

Part No. 10033212

11/16" X 7-1/2" X 97" PET

Part No. 10033311

11/16" X 7-1/2" X 97-11/16"

Part No. 10033312

**Primed MDF** 

17MM X 4-5/8" X 81" PET

Part No. 10000266

17MM X 4-5/8" X 81-11/16"

Part No. 10000256

17MM X 4-5/8" X 97" PET

Part No. 10003299

17MM X 4-5/8" X 97-11/16"

Part No. 10001561

**Primed Fingerjoint Pine** 11/16" X 4-9/16" X 81" PET

Part No. 10001398

11/16" X 4-9/16" X 81-11/16"

Part No. 10049992

**Pine Veneer** 

11/16" X 4-9/16" X 81-11/16"

Part No. 10049917



ÖR

SHOP

OMPONENTS





# **EXTERIOR** MOULDING

The exposed trim work is a small, yet significant detail to the overall craftsmanship of a home. Exterior moulding is a functional component to sealing and protecting the home, while also adding character and style.

Woodgrain Distribution offers a variety of exterior moulding profiles in Polyvinyl Chloride (PVC). PVC is a plastic product manufactured for exterior applications due to its ability to endure all types of weather conditions.

Our PVC moulding installs like traditional wood moulding and is a rot-resistant, durable solution for moisture. With UV protection as well as the ability to paint, PVC is an ideal solution for the home.


Icon denotes molding profile image scaled to half of actual size.















## **/// BRICK MOULD**



180 1-3/16" X 2" X 17' Part No. 10001760

1-3/16" X 2" X 7' Part No. 10001345

24 | EXTERIOR MOULDING



# WOODGRAIN COLLECTIONS



## **CLASSIC COLONIAL**

**COMPLIMENTARY COLLECTION** 

## **TIMELESS CRAFTSMAN**

**MOULDING PROFILES:** 

618

The Classic Colonial Collection by Woodgrain offers a symmetrical and formal assortment of wood mouldings and doors. This collection creates a versatile design that is suitable for any style home.

Crown

Crown

Casing

Casing

Base

9/16" x 5-1/4" 9/16" x 4-5/8"

9/16" x 3-1/4"

11/16" x 3-1/2"

11/16" x 2-1/4"

9/16" x 5-1/4"

9/16" x 4-1/4" 11/16 x 2-5/8"

























## **COLOR PALETTE**

## FINISHES & MATERIALS







WHITE OAK

## FEATURED DOOR DESIGNS





OAK 562

OAK 596



## /// CROWN



45 15MM X 5-1/4" X 16' Part No. 10000964 Primed MDF




48 12MM X 4-1/4" X 16' Part No. 10000968 **Primed MDF** 











/// CASING



366W 5/8" X 3-1/4" X RL Part No. 10000894

5/8" X 3-1/4" X 17' Part No. 10000397

15MM X 3-1/4" X 17'

Part No. 10002932 **Primed MDF** 



356 11/16" X 2-1/4" X RL

Part No. 10000778

## 11/16" X 2-1/4" X 14'

Part No. 10000525 **Primed Fingerjoint Pine** Part No. 10000959

## 15MM X 2-1/4" X 14'

Part No. 10000985

11/16" X 2-1/4" X 7'

Part No. 10000779



390 15MM X 2-5/8" X 16' Part No. 10000994 Primed MDF

COLONIAL

/// CHAIR RAIL

## /// BASE



618 9/16" X 5-1/4" X 16' Part No. 10000553 **Primed Fingerjoint Pine** 

12MM X 5-1/4" X 16'

Part No. 10001001 Primed MDF



620 9/16" X 4-1/4" X 16' Part No. 10000348 **Raw Fingerjoint Pine** 

12MM X 4-1/4" X 16'



# WOODGRAIN COLLECTIONS



## **TIMELESS CRAFTSMAN**


COMPLIMENTARY COLLECTION

**CLASSIC COLONIAL** 

The Timeless Craftsman Collection by Woodgrain brings together all of the moulding, trim, and doors that you'll need to create a custom craftsman look in any room. Each piece is selected to work together and make designing a room even easier.





















## FINISHES & MATERIALS







DOUGLAS FIR

## FEATURED DOOR DESIGNS







## **MOULDING PROFILES:**

-	WCR525	Crown	3/4" x 5-1/4"
	WCR425	Crown	11/16" x 4-1/4"
	931M	Header	1-1/4" x 5-5/16"
	45E2	Casing	11/16" x 4-1/2"
	35E2	Casing	11/16" x 3-1/2"
	25E2	Casing	11/16" x 2-1/2"
	75E1	Base	11/16" x 7-1/2"
	65E1	Base	11/16" x 6-1/2"
	55E1	Base	11/16 x 6-1/2"

RAFTSMAN

## /// CROWN



11/16" X 4-1/4" X 16'

Part No. 10010953

**Primed MDF** 

## **/// HEADER**




931M 1-1/4" X 5-5/16" X 7' Part No. 10011088 **Primed MDF** 

## **/// CASING**


Part No. 10010952

**Primed MDF** 

3/4" X 5-1/4" X 16'



45E2 11/16" X 4-1/2" X 16' Part No. 10010987
Primed MDF



35E2 11/16" X 3-1/2" X 16' Part No. 10010988
Primed MDF



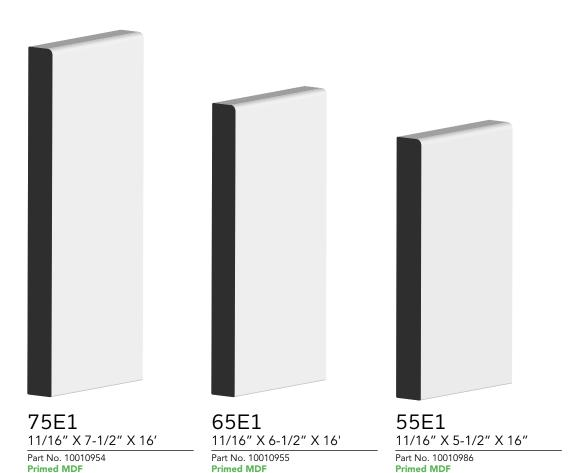
25E2 11/16" X 2-1/2" X 16' Part No. 10010989
Primed MDF

## **/// WINDOW STOOL**



45 11/16" X 4-1/2 X 16' Part No. 10011087





/// PLINTH



PB475 13/16" X 4-3/4" X 7-3/4" Part No. 10011111 **Primed MDF** 

MAKING MILLWORK EASY. /// PHOENIX, AZ



PB275 13/16" X 2-3/4" X 7-3/4' Part No. 10011110 **Primed MDF** 

# WOODGRAIN COLLECTIONS



## **VICTORIAN ELEGANCE**

**COMPLIMENTARY COLLECTION** 

## **TIMELESS CRAFTSMAN**

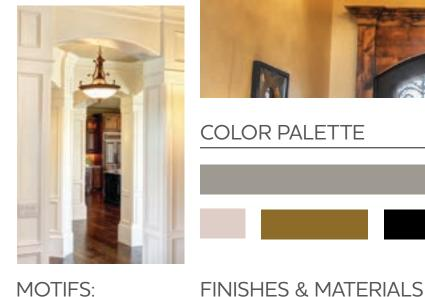
The Victorian Elegance Collection by Woodgrain gives you elaborate combinations that bring you back to the Victorian era. This collection was inspired by the essential trio; fluted casing with plinth and corner blocks; the look of luxury and opulence in every room.

This collection is for those who enjoy a high amount of detail, decorative details, and chandlers.









**MOTIFS**:









TRAVERTINE TILE



1CTORIAN ELEGANCE

MAHOGANY

## **MOULDING PROFILES:**

	1868	Crown	15mm x 5"
	562	Crown	1-1/8" x 7-1/4"
P*****	1711	Casing	13/16" x 5-1/2"
	1646	Casing	7/8" x 3-1/4"
PV0V1	1682	Casing	5/8" x 3-1/4"
_	5163	Base	9/16" x 5-1/4"
	5180	Base	9/16" x 5-1/4"
_	W300	Chair Rail	1-1/16" x 3"
	1217	Panel Mould	1/2" x 1-1/2"







FEATURED DOOR DESIGNS





KAL 113



## /// CROWN



1868 15MM X 5" X 16' Part No. 10001027 Primed MDF











**/// CASING** 




1002 12MM X 3-9/16" X 16' Part No. 10001017 **Primed MDF** 



RB03 25MM X 3-1/2" X 16'





388 17MM X 3-1/4" X 14'

Part No. 10000993
Primed MDF

/// BASE



740 5/8" X 7-1/4" X 16' Part No. 10001422



14MM X 5" X 16'







D-R-350-M 1" X 3-1/2" X 3-1/2" Part No. 10001430
Primed MDF

**Primed MDF** 



3108

Part No. 10001034 **Primed MDF** 

15MM X 4-1/8" X 16'





# FINISHED **ELEGANCE®** MOULDING

At Woodgrain we believe the best homes are created with quality and longevity in mind. We collaborated with Eastman Cerfis to create a high-quality, long-lasting moulding solution with a premium appearance and finish. It is easy and quick to install, with a durable coating that holds up over time.

Finished Elegance is a practical solution to achieve a durable, flawless finish for your interior space. Finished Elegance can be installed in three easy steps: just cut, install, and caulk. Perfect cuts line up every time and no painting is required!

Not only is Finished Elegance easy to use and stunning to see, it stands up to even the harshest wear and tear, offering superior resistance to scratching, marring, dents, moisture, and splitting.





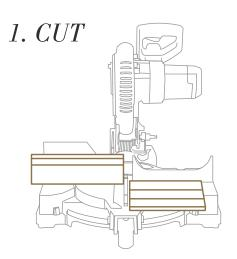


LEARN MORE: WWW.WOODGRAIN.COM /// CALL SALES: 208.225.2787

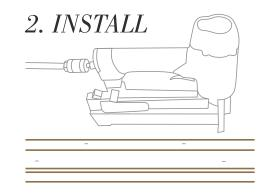




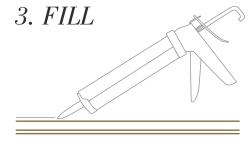
## **3 EASY STEPS TO INSTALL:**



You will alway get good clean cuts.



Use the same tools and methods as traditional millwork.



Color matched caulk and fill sticks available.



**CLEAN CUTS** 

**EASY TO INSTALL** 





WATER RESISTANT

NO PAINT REQUIRED



**PAINTABLE** 







**GUARDS AGAINST** 

## /// CROWN



49 7/16" X 3-5/8" X 16'

Part No. 10001682 Finished Elegance

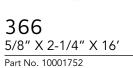


53 9/16" X 2-5/8" X 16'

Part No. 10001677 Finished Elegance



5/8" X 2-1/4" X 16'



Finished Elegance





390 5/8" X 2-5/8" X 16'

Part No. 10001628 **Finished Elegance** 





100 11/16" X 11/16" X 16'

Part No. 10005574 **Finished Elegance** 



Part No. 10001755 Finished Elegance

327

**/// CASING** 



205 1" X 1" X 8'

Part No. 10005651 **Finished Elegance** 





254 1/2" X 3/4" X 16'

Part No. 10005575 **Finished Elegance** 





/// STOP



937 7/16" X 1-1/4" X 8'

Part No. 10001623 Finished Elegance

623 1/2" X 3-1/4" X 16'

Part No. 10001630

**///** BASE



3726 1/2" X 2-1/4" X 16'

**/// S4S BOARD** 

Part No. 10001758 Finished Elegance



**/// BASE CAP** 

163 11/16" X 1-3/8" X 16'

/// FLAT JAMB

Part No. 10001625 Finished Elegance

/// QUARTER ROUND /// BASE SHOE



106 11/16" X 11/16" X 16'

Part No. 10001632 Finished Elegance



129 7/16" X 11/16" X 16' Part No. 10001626

Finished Elegance

1 X 4 Part No. 10001622 Finished Elegance



3/4" X 3-3/4" X 8'



**FLAT JAMB** 11/16" X 4-5/8" X 8'


Part No. 10001634 Finished Elegance


# DECRAMOLD® & **BLOCKSHOP®**

DecraMold® is that added touch that makes a space extraordinary. Made from solid pine, DecraMold® finishes beautifully with paint, stain or varnish to match the style of any room. Since DecraMold® is available in a variety of sizes and installs just like traditional moulding, its uses can be as versatile as your space allows.


BlockShop®, a "No-Miter System®," eliminates the need for bothersome miter cuts while adding interest to corners. BlockShop® can be paired with DecraMold® and traditional moulding for easy installation of base, casing, chair rail, crown, and more.











## **/// RADIUS CORNER BLOCK**



MAP6688 5/8" X 6-1/4" Part No. 10000281



MAP618 9/16" X 5-1/4" Part No. 10000270



**MAP412** 5/8" X 4-1/2" Part No. 10003486



**MAPB414** 5/8" X 4-1/4" Part No. 10000273



**MAP620** 1/2" X 4-1/4" Part No. 10003582



**MAPB314** 9/16" X 3-1/4" Part No. 10000277

## **/// RADIUS CORNER BLOCK**



**MAP633** 1/2" X 3-1/4" Part No. 10000268



**MAP723** 1/2" X 3-1/4" Part No. 10000275

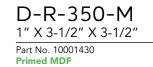


MAP6330 1/2" X 3-1/4" Part No. 10000280



MAP366W 5/8" X 3-1/4" Part No. 10000278





**/// ROSETTE** 

**DECRAMOLD®** 

20

**BLOCKSHOP®** 



MAP1866 5/8" X 2-3/8" Part No. 10033430



MAP330 19/32" X 2-3/8" Part No. 10003484




MAP635 1/2" X 2-1/4" Part No. 10000274



MAP668 1/2" X 2-1/4" Part No. 10000271

ESTABLISHED 1954





**MAP726** 1/2" X 2-1/4" Part No. 10000276



MAP356 11/16" X 2-1/4" Part No. 10000269



MAP3366 5/8" X 2-1/4" Part No. 10000272





D-R-275-M 1" X 2-3/4" X 2-3/4" Part No. 10001431
Primed MDF

# DOWELS & PREFINISHED ASH

Prefinished Ash comes ready to install in three gorgeous colors: gun stock, honey oak and butterscotch. Prefinished Ash coordinates well with hardwood floors and enhances their natural beauty.

Dowels apply a clean, polished look that works well in many ways. Woodgrain offers square and round dowels in solid pine and oak. Available in a variety of diameters, dowels are versatile enough to accent moulding or to be used in a creative DIY project.





LEARN MORE: WWW.WOODGRAIN.COM /// CALL SALES: 208.225.2787







## **/// ROUND**



6456U 2" X 2" X 48"

Part No. 10001813



6420U 1-1/4" X 1-1/4" X 48"

Part No. 10001811 Pine

1-1/4" X 1-1/4" X 72"

Part No. 10033332



6418U 1-1/8" X 1-1/8" X 48"

Part No. 10001810



6416U 1" X 1" X 48"

Part No. 10001808

1" X 1" X 72"

Part No. 10033331



6414U 7/8" X 7/8" X 48"

Part No. 10001807



6412U 3/4" X 3/4" X 48"

Part No. 10001806



6410U

5/8" X 5/8" X 48" Part No. 10001805



6408U 1/2" X 1/2" X 48"

Part No. 10001804

## **/// ROUND**



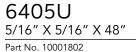






6407U 7/16" X 7/16" X 48" Part No. 10001803

6406U 3/8" X 3/8" X 48" Part No. 10001801



6403U 3/16" X 3/16" X 48" Part No. 10001812



6520U 1-1/4" X 1-1/4" X 36" Part No. 10001550



6516U 1" X 1" X 36" Part No. 10001549



6512U 3/4" X 3/4" X 36" Part No. 10001548



6510U 5/8" X 5/8" X 36" Part No. 10001547 Oak



6508U 1/2" X 1/2" X 36" Part No. 10001546



6506U 3/8" X 3/8" X 36" Part No. 10001545



6504U 1/4" X 1/4" X 36" Part No. 10001544



6504U 1/4" X 1/4" X 48" Part No. 10001800





8322U 1-3/4" X 1-3/4" X 36" Part No. 10001819



8316U 1" X 1" X 36" Part No. 10001818



8312U 3/4" X 3/4" X 36" Part No. 10001817



8310U 5/8" X 5/8" X 36" Part No. 10001816



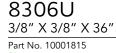
## **/// SQUARE**

8308U

Part No. 10001820

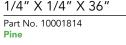


8306U 1/2" X 1/2" X 36"





8304U 1/4" X 1/4" X 36"



## **/// PREFINISHED ASH**



126 1/2" X 3/4" X RL



126 1/2" X 3/4" X RL Part No. 10001577 Part No. 10001578 Honey Oak **Gun Stock** 



126 1/2" X 3/4" X RL Part No. 10001579



106 11/16" X 11/16" X RL Part No. 10001574 Honey Oak



106 11/16" X 11/16" X RL Part No. 10001575 **Gun Stock** 



106 11/16" X 11/16" X RL Part No. 10001576 Butterscotch

















WOODGRAIN.COM



DIGITAL RESOURCES